

INDUCTIVE SENSOR **BASIC**DW-Ax-70x-M8-BAS

| HOUSING | OPERATING DISTANCE | MOUNTING |
|---------|--------------------|------------|
| M8 | 2 mm | Embeddable |





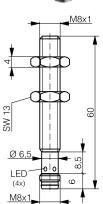


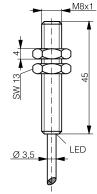












DW-AS-70x-M8-001-BAS

DW-AD-70x-M8-BAS

| DETECTION DATA | | INTERFACE | | |
|--|---|---------------------------------|---|--|
| Rated operating distance (S _n) | 2 mm | Indicator LED, yellow | Sensing state (0 \leq s \leq 0.8 S _r) | |
| Assured operating distance (S _a) | \leq (0.81 x S _n) mm | Indicator LED, yellow, blinking | Sensing state (0.8 $S_r < s \le S_r$) | |
| Repeat accuracy | ≤ 0.08 mm | IO-Link | ✓ | |
| Hysteresis | 3% S _r ≤ Hyst ≤ 15% S _r | MTTF (@40°C) | 1017 y | |
| Temperature drift | ≤ 10% S _r | | | |
| Standard target | 8 x 8 x 1 mm³, FE360 | | | |

Note: $0.9S_n \le S_r \le 1.1S_n$.

| ELECTRICAL DATA | | MECHANICAL DATA | | |
|--|------------------|-------------------------------|-------------------------|--|
| Supply voltage range (U _B) | 1030 VDC | Mounting | Embeddable | |
| Residual ripple | \leq 20% U_B | Housing material | V2A / 1.4305 / AISI 303 | |
| Output current | ≤ 200 mA | Sensing face material | V2A / 1.4305 / AISI 303 | |
| Output voltage drop | ≤ 2.0 VDC | Max tightening torque | 8 Nm | |
| Power consumption (no-load) | ≤ 10 mA | Ambient operating temperature | -25+70°C¹ | |
| Residual current | ≤ 0.1 mA | Enclosure rating | IP68 / IP69K | |
| Switching frequency | ≤ 100 Hz | Weight (cable/connector) | see page 2 | |
| Short-circuit protection | ✓ | Shock and vibration | IEC 60947-5-2 / 7.4 | |
| Voltage reversal protection | ✓ | | | |
| Cable length max. | ≤ 300 m | | | |

 $^1\text{Maximum temperature}$ according to UL: 70°C.

Note: all data measured according to IEC 60947-5-2 standard with $\rm U_B=20\dots30VDC,\,T_A=23^{\circ}C\pm5^{\circ}C.$

CORRECTION FACTORS FOR TARGET OF

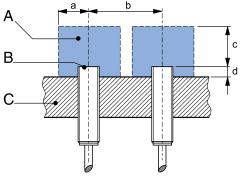
Steel FE 360 1 Copper 0.8 Aluminum 1 Brass 1.4 Stainless Steel V2A 1/2 mm 0.2 / 0.4

CORRECTION FACTORS FOR EMBEDDABLE MOUNTING IN SUPPORT OF

Steel FE 360 0.9 Aluminum 0.9 Brass 0.9 Stainless Steel V2A 0.9

Note: the operating distance of the sensor must be multiplied by the correction factor of the material. For example, the operating distance on Aluminum is $S_{n,Al} = S_n \times CF_{Al}$. In case of embeddable mounting, the distance is multiplied by the additional correction factor of the support, thus $S_{n,Al} = S_n \times CF_{Al} \times CF_{emb,Al}$.

INSTALLATION CONDITIONS



A : metal free zone

B : sensing face C : support

a: 5mm b: 20mm c: 6mm d : steel 0 mr

IO-LINK FUNCTIONALITIES

| IO-Link version | 1.1 |
|--------------------|-------------------|
| SIO mode | Supported |
| Process data | 7-bit input |
| Baudrate | COM2 (38.4 kBaud) |
| Minimum cycle time | 10.4 ms |
| ISDU | Not supported |



IODD files may be downloaded from

www.contrinex.com/product-range/inductive-sensors/.

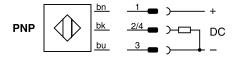
Select the product name to display the product page with corresponding downloads.


Alternatively, just click/scan the QR code on the left.

Note: additional installation information can be found in the glossary of the Contrinex General Catalog.

WIRING DIAGRAM

PIN ASSIGNMENT







AVAILABLE TYPES

| Part number | Part reference | Polarity | Connection | Output on pin 2 | Output on pin 4 / bk | Weight |
|-------------|----------------------|----------|------------------|-----------------|------------------------------|--------|
| 330-320-120 | DW-AS-703-M8-001-BAS | PNP | M8 3-pin | - | Normally open (NO) / IO-Link | 13 g |
| 320-720-100 | DW-AS-701-M8-001-BAS | NPN | M8 3-pin | - | Normally open (NO) | 13 g |
| 330-320-124 | DW-AD-703-M8-BAS | PNP | PUR, 2 m, 3 wire | - | Normally open (NO) / IO-Link | 13 g |
| 320-720-108 | DW-AD-701-M8-BAS | NPN | PUR, 2 m, 3 wire | - | Normally open (NO) | 42 g |

Note: part reference may include additional suffix to indicate a revision version or special version. Further information is available on request.

Operators of the products we supply are responsible for compliance with measures for the protection of persons. The use of our equipment in applications where the safety of persons might be at risk is only authorized if the operator observes and implements separate, appropriate and necessary measures for the protection of persons and machines. Terms of delivery and rights to change design reserved.